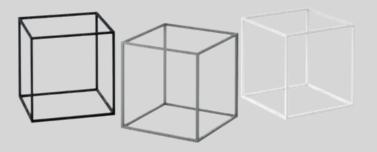


Seating Inspiration





Adaptable. Durable. Elegant.

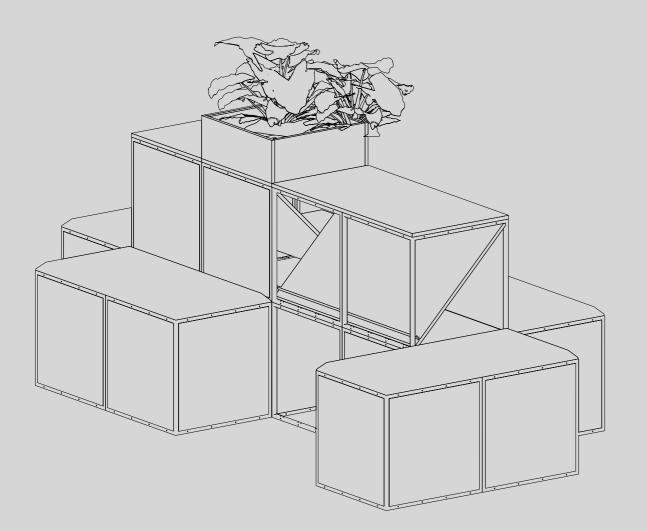


Create an exceptional seating unit that matches the form, function, and style of your project. With cross braces or side panels for support, the GRID modules transform into an endless array of seating possibilities.

With the GRID system's flexible modularity, you can create a design that is completely unique. Sit back and let our seating catalogue inspire your next interior project.

More than a space for waiting, your seating unit can bring new life into your reception area. The shape of this eye-catching unit encourages exploration from all angles. Soft upholstered seats surround the unit and creative spacing makes the experience more comfortable for individuals and small groups. Built-in magazine displays on the front and back showcase materials and provide entertainment, and oak plant boxes add greenery and a warm colour balance.

GRID	components		Metric		Imperial	
16	G.NG	GRID module, grey	W:	240 cm.	W:	7'-10
4	C.NG	Cross brace, grey	h:	96 cm.	h:	3'-2
32	SS.MG	Shelf/side, grey	d:	120 cm.	d:	3'-4
1	PBI.G	Plant box insert, grey				
1	TB.MO	Top box, oak				
2	SE1.1.UM031	Seat 1x1, Messenger light grey				
3	SE1.2.UM031	Seat 1x2, Messenger light grey				
2	MS1.2.MG	Magazine shelf 1x2, grey				
1	P1.1.MG	Top/base/panel 1x1, grey				
1	P1.2.MG	Top/base/panel 1x2, grey				





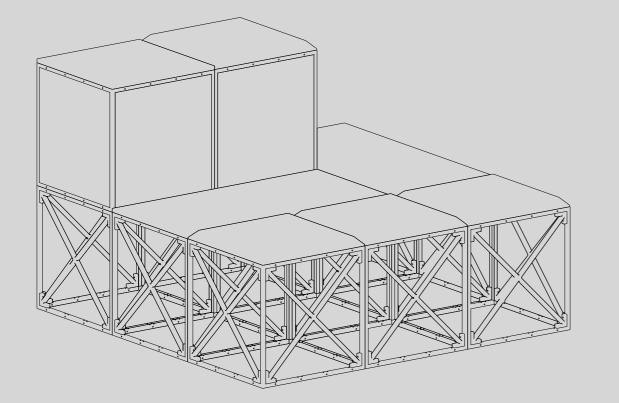
SPACE BETWEEN SEATS

The flexibility of the unit makes it easy to kick back, relax – even take a short nap. Cross braces at the base not only strengthen the modules, they also give the unit a lighter and more open look. This two-level square structure uses white GRID with elegant grey upholstered seats and unpadded white top panels. While unpadded top panels can be used as seats, they are also foot rests for unusual seating positions, side tables for a cup of coffee and steps to access the upper level.

GRID	components		Metri	ic	Impe	rial
11	G.NW	GRID module, white	W:	120 cm.	W:	3'-11"
24	C.NW	Cross brace, white	h:	83 cm.	h:	2'-9"
6	SS.MW	Shelf/side, white	d:	120 cm.	d:	3'-11"
3	SE1.1.UM031	Seat 1x1, Messenger light grey				
1	SE1.1.UM008	Seat 1x1, Messenger dark grey				
		_ // /				

- Top/base/panel 1x1, white Top/base/panel 1x2, white 1 P1.1.MW 2 P1.2.MW

20 cm.	d:	3'-1'



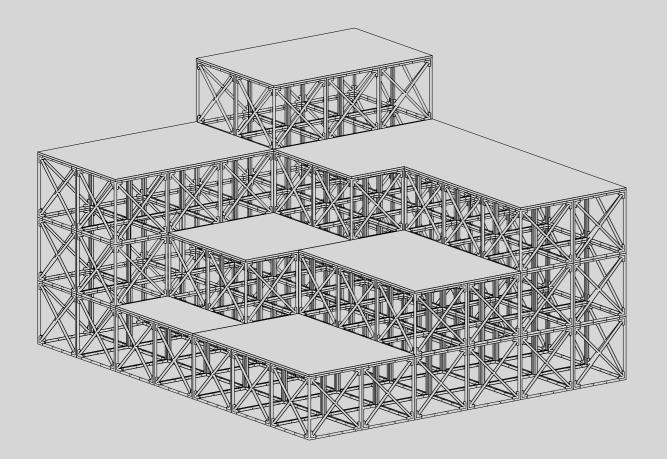




SOFT & SQUARE

Are you planning an outdoor pop-up event or a more permanent urban seating installation? GRID modules, cross braces and specialised plywood top panels are durable, weather resistant and suitable for outdoor use. This four-level seating unit features a tiered design so you can sit close to the ground or climb to the top for a more interesting view. Whether you are eating lunch, watching a concert or taking a break, this seating unit lets you see the city from a new perspective.

GRID) components		Metr	ic	Imper	ial
106	G.NW	GRID module, white	W:	280 cm.	W:	9'-2"
88	C.NW	Cross brace, white	h:	162 cm.	h:	5'-4"
1	P1.2.XB	Top/base/panel 1x2, plywood, black	d:	240 cm.	d:	7'-10"
1	P2.2.XB	Top/base/panel 2x2, plywood, black				
6	P2.3.XB	Top/base/panel 2x3, plywood, black				






POP-UP VIEW

This informal structure transforms your space into a lush meeting ground. A calm and natural balance of oak, grey and earth tones set the scene for this oasis of social activity. While the two units face one another, portable single seats are scattered around the units for more seating flexibility. Small or large groups can explore its three-tier structure and take refuge in its corners as they gather for discussions, lunch breaks and hangouts.

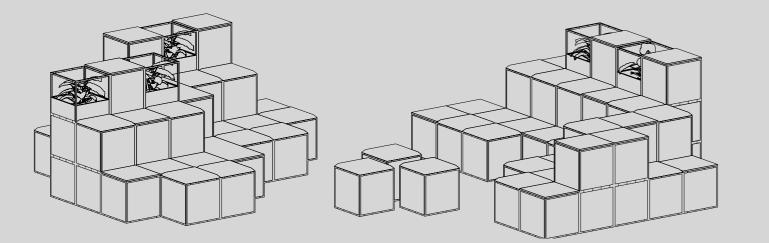
4

51 27 34 12 3	JP 1 - GRID comp G.NW SS.M.SPEC SS.MG PB.MO PBI.W	GRID module, white Shelf/side, special colour (green) Shelf/side, grey Box side panel, oak Plant box insert, white	Metrie w: h: d:	c 280 cm. 122 cm. 240 cm.	Imperia w: h: d:	9'-2" 4" 7'-10"
5 2 7 11	P1.1.XG P1.2.XG P1.1.X.SPEC SE1.1.SPEC	Top panel 1x1, plywood, grey Top panel 1x2, plywood, grey Top panel 1x1, plywood, special colour (gr Seat 1x1, special colour (earth)	reen)			
GROU	JP 2 - GRID comp	onents	Metri	c	Imperia	ıl
3 12	G.NW SS.MG SE1.1.SPEC	GRID module, white Shelf/side, grey Seat 1x1, special colour (earth)	w: h: d:	40 cm. 44 cm. 40 cm.	w: h: d:	1'-4" 1'-5" 1'-4"
GRO)UP 3 - GRID com	ponents	Metr	ic	Imperi	al
50	GNW	GRID module white	۱۸/۰	320 cm	10/-	10'-6"

01101		vonento -	Field	10	mper	, iui
50	G.NW	GRID module, white	W:	320 cm.	W:	10'-6
23	SS.M.SPEC	Shelf/side, special colour (green)	h:	4		
41	SS.MG	Shelf/side, grey	d:	240 cm.	d:	7'-10
8	PB.MO	Box side panel, oak				
2	PBI.W	Plant box insert, white				
10	P1.1.XG	Top panel 1x1, plywood, grey				
7	P1.1.X.SPEC	Top panel 1x1, plywood, special colour (green)				
12	SE1.1.SPEC	Seat 1x1, special colour (earth)				









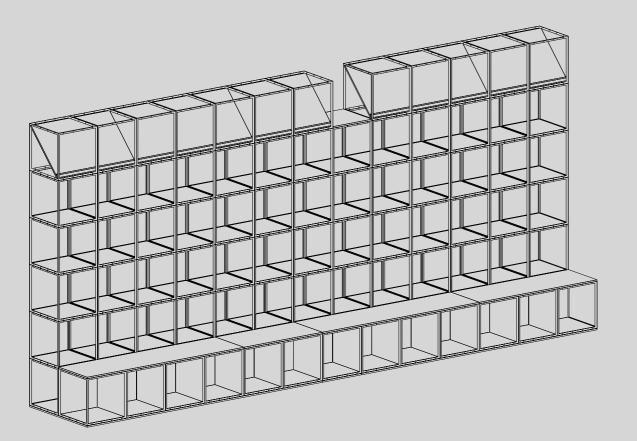
SOCIAL OASIS

Make your display multifunctional. First, cover the wall with GRID modules. Remove single modules to accommodate pipes, beams and angular wall shapes. Lastly, add an open-storage bench at the base. This minimalist combination contrasts white GRID with black seating panels for a bold visual effect. While the display offers comprehensive product overview, bench seating provides space for customers to sit down, browse merchandise and try on shoes.

> 17'-1" 7'-11" 2'-8"

NOTE: Wall-mounting is necessary.

GRID	components		Met	ric	Impe	rial
90	G.NW	GRID module, white	W:	520 cm.	W:	1
52	SS.MW	Shelf/side, white	h:	242 cm.	h:	7
13	SS.MB	Shelf/side, black	d:	80 cm.	d:	
12	DS.MW	Double side, white				
3	MS1.2.MW	Magazine shelf 1x2, white				
2	MS1.3.MW	Magazine shelf 1x3, white				
1	P1.1.MW	Top/base/panel 1x1, white				
1	P1.2.MB	Top/base/panel 1x2, black				
1	P1.3.MW	Top/base/panel 1x3, white				
2	P1.4.MB	Top/base/panel 1x4, black				
2	P2.2.MW	Top/base/panel 2x2, white				
3	P2.3.MW	Top/base/panel 2x3, white				







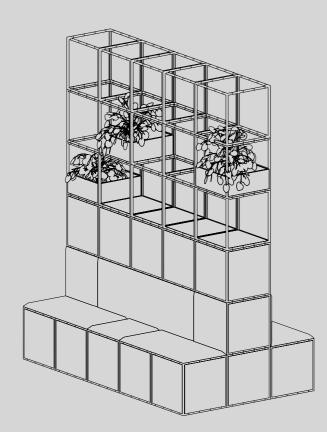
OPEN TO BROWSE

Room divider, seating, display – this simple design optimises space and enhances functionality. Ideal for a café or restaurant, the structure acts as a room-in-room divider that separates space with seating on both sides. The black base is solid and upholstered black seats and backrests are added for more comfortable seating. The top frame uses black GRID modules with oak panels, plant boxes and open shelving for a lighter and more open aesthetic.

GRID	components		Metric		Imperial		
40	G.NB	GRID module, black	W:	200 cm.	W:	6'-8"	
19	SS.MB	Shelf/side, black	h:	240 cm.	h:	7'-10"	
15	SS.MO	Shelf/side, oak	d:	120 cm.	d:	3'-11"	
12	PB.MO	Box side panel, oak					
3	PBI.B	Plant box insert, black					
6	SE1.1.UM008	Seat 1x1, Messenger dark grey					
/.	SE1 2 LIM008	Soat 1x2 Maccongor dark grov					

- 4
 SE1.2.UM008
 Seat 1x2, Messenger dark grey

 2
 SE1.3.UM008
 Seat 1x3, Messenger dark grey





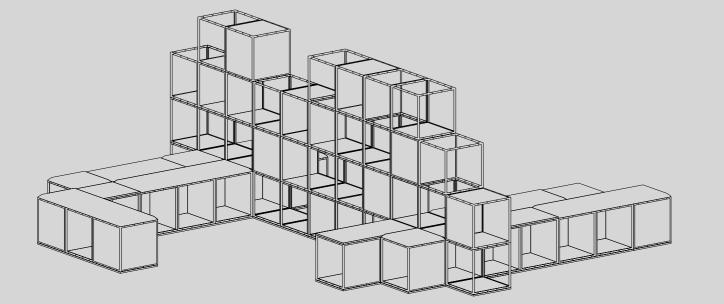
BACK TO BACK



Break with the standards and expand your palette with components outside our standard colour range. Framed by GRID modules, you can mix, match and combine fabrics and lacquered surfaces. Brighten up your space with a stunning balance of warm and soft berry tones – or let us guide you to create a style that is all your own.

7

	GRID	components		Metric	:	Imperia	al
	64	G.NW	GRID module, white	W:	440 cm.	W:	14'-5'
	30	SS.MW	Shelf/side, white	h:	162 cm.	h:	5'-4'
	10	SS.M.SPEC	Shelf/side, special colour (rose)	d:	440 cm	d:	14'-5'
	10	SS.M.SPEC	Shelf/side, special colour (yellow)				
	10	SS.M.SPEC	Shelf/side, special colour (orange)				
	10	SS.M.SPEC	Shelf/side, special colour (brown)				
	38	DS.MW	Double side, white				
	5	P1.1.MW	Top/base/panel 1x1, white				
1 P1.1.M.SPEC Top/base/panel 1x1, special colour (rose)							
1 P1.1.M.SPEC Top/base/panel 1x1, special colour (brown)							
	1	P1.2.MW	Top/base/panel 1x2, white				
	1	P1.2.M.SPEC	Top/base/panel 1x2, special colour (browr	n)			
	1	P1.2.M.SPEC	Top/base/panel 1x2, special colour (orang	e)			
	2	P1.2.M.SPEC	Top/base/panel 1x2, special colour (yellov	v]			
	2	P1.3.MW	Top/base/panel 1x3, white				
	3	P2.2.MW	Top/base/panel 2x2, white				
	2	P2.3.MW	Top/base/panel 2x3, white				
	4	SE1.1.SPEC	Seat 1x1, special colour (dark brown)				
	4	SE1.3.SPEC	Seat 1x3, special colour (dark brown)				





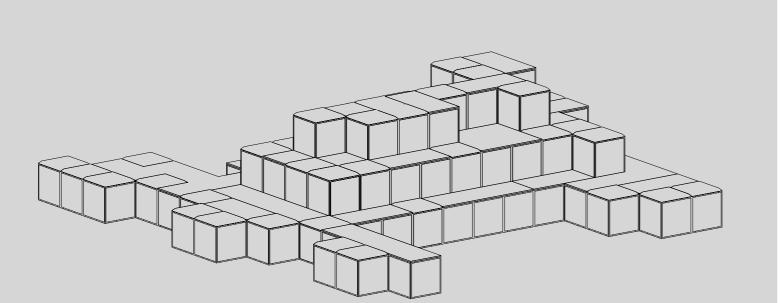


COLOUR POP



Find a corner or reach for the top as you relax, chat and take in your surroundings. This multi-level landscape is a striking design piece that attracts large and small groups from all angles. Scattered between white and grey upholstered seats, the black unpadded top panels act as steps, foot rests and side tables. It may look like a sculpture, but every component is made for climbing, sitting and exploring.

GRID components				Metric		rial
174	G.NB	GRID module, black	W:	560 cm.	W:	18'-1"
147	C.NB	Cross brace, black	h:	124 cm.	h:	4'-1"
137	SS.MB	Shelf/side, black	d:	560 cm.	d:	18'-4"
18	SE1.1.SPEC	Seat 1x1, special colour				
26	SE1.1.UM008	SE1.1.UM008 Seat 1x1, Messenger dark grey				
12	P1.1.XB	Top/base/panel 1x1, plywood, black				
17	P1.2.XB	Top/base/panel 1x2, plywood, black				
3	P1.3.XB	Top/base/panel 1x3, plywood, black				
2	P1.4.XB Top/base/panel 1x4, plywood, black					
1	P2.2.XB	Top/base/panel 2x2, plywood, black				








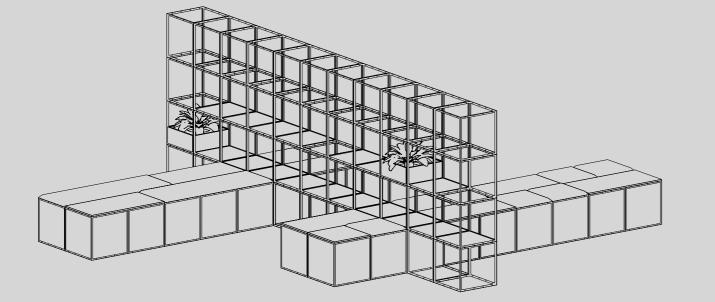
SCULPTURAL ISLAND

Contrast is key. With four separated seating areas, this H-shaped structure uses displays with asymmetrical seating to balance both space and privacy. Black upholstered seats are contrasted with closed white benches. Open white shelving is softened with green plant accents. The result is an elegant and inviting spot for reading, relaxing or drawing new inspiration.

GRID	components	
74	G.NW	GRID module, white
8	SS.MB	Shelf/side, black
54	SS.MW	Shelf/side, white
8	PB.MW	Box side panel, white
2	PBI.W	Plant box insert, white
2	P1.1.MW	Top/base panel 1x1, white
7	P1.2.MW	Top/base panel 1x2, white
3	SE1.1.UR163	Seat 1x1, Remix dark grey
5	SE1.1.UR183	Seat 1x1, Remix black
2	SE1.3.UR183	Seat 1x3, Remix black

Metr	'ic	Impe	rial
W:	440 cm.	W:	14'-5"
h:	160 cm.	h:	5'-3"
d:	480 cm.	d:	15'-9"





BALANCING SPACE

Relax, sit back and listen. This amphitheatre structure integrates seamlessly into the room as it welcomes an audience for discussions, lectures and performances. The mix of textiles and oak top panels makes the space come alive, and the white modules with black and grey panels provide various seating and side table options. Placed flush across the room, it creates a spacious viewing area for an immersive audience environment.


Imperial

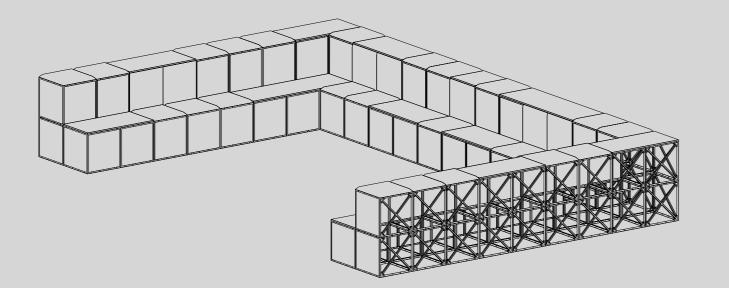
18'-4" 2'-9" 11'-10"

GRID	components		Metric			
68	G.NW	GRID module, white		W:	560 cm.	١
18	G.NG	GRID module, grey		h:	83 cm.	
52	C.NW	Cross brace, white		d:	360 cm.	(
12	C.NG	Cross brace, grey				
35	SS.MG	Shelf/side, grey				
14	SS.MB	Shelf/side, black				
23	SE1.1.UR163	Seat 1x1, Remix dark grey				
14	SE1.1.UR183	Seat 1x1, Remix black				
1	P1.1.M0	Top/base/panel 1x1, oak				
9	P1.2.M0	Top/base/panel 1x2, oak				
-						

Top/base/panel 1x3, oak

3 P1.3.MO



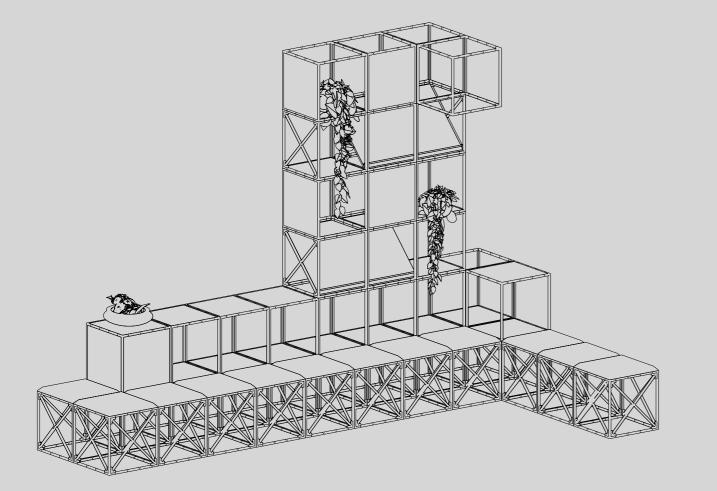





FULLY INTEGRATED

Reach new heights with a showcase column. Both delicate and lively, this seating shape enhances its surroundings with an additional design accent. While the row of seats extends around the unit, the vertical column invites you to look closer and grab a magazine or flyer. The black upholstered seats are surrounded by open white structures and clean white displays for an elegant contrast.

GRID	components	Metr	etric Imperial			
43	G.NW	GRID module, white	W:	360 cm.	W:	11'-10"
43	C.NW	Cross brace, white	h:	240 cm.	h:	7'-10"
23	SS.MW	Shelf/side, white	d:	200 cm.	d:	6'-7"
2	SS.AC	Shelf/side, acrylic				
12	SE1.1.UR183	Seat 1x1, Remix black				
2	MS1.2.MW	Magazine shelf 1x2, white				



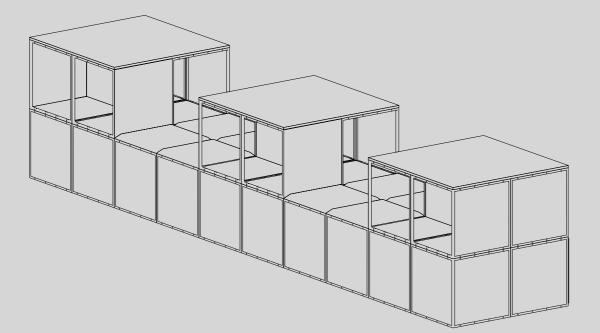





CLIMBING UP THE WALL

Sink into the deep blue seating to chill out and have a chat while your device is charging. This unit creatively combines seating with backrests, shelving and table space in a single row. The seats stand out from the white frame with striking deep blue upholstery, and oak top panels are used for a soft warmth that supports elegant products and design pieces.

GRID	components	Metr	ic	Impe	Imperial		
32	G.NW	GRID module, white	W:	400 cm.	W:	13'-1"	
40	SS.MW	Shelf/side, white	h:	82 cm.	h:	2'-8"	
3	DS.MW	Double side, white	d:	80 cm.	d:	2'-7"	
3	P2.2.M0	Top/base/panel 2x2, oak					
12	SET 1 SPEC	Seat 1x1 special colour (blue)					



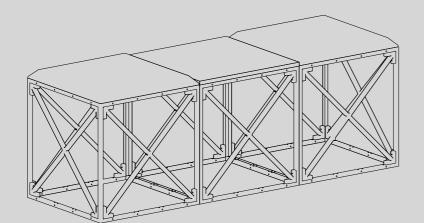




RELAX & RECHARGE

This seating unit fits into any interior. This lightweight bench is sleek, compact and easy to move. The cross braces for stability create open space for light, colours and artistic backdrops to shine through. With a minimalist design that is only three modules wide, this unit provides both comfortable seating and top panel space for your book, bag or cup of coffee.

GRID	components	Metri	c	Impe	Imperial		
3	G.NW	GRID module, white	W:	120 cm.	W:	3'-11"	
8	C.NW	Cross brace, white	h:	43 cm.	h:	1'-5"	
2	SE1.1.UR183	Seat 1x1, Remix black	d:	40 cm.	d:	1'-4"	
1	P1.1.MW	Top/base/panel 1x1, white					



28




SMALL & HANDY



Think big and be creative. Build in height, width and depth. This structure uses the modularity of GRID to the fullest with its five-story mountain terrain. From any entry point, you can explore its asymmetrical shape, find your favourite spot and enjoy its playful dimensions. At the base and the summit, you will find a chess-like pattern of grey, black and luminescent blue.

GRID components				Metric		Imperial	
202	G.NB	GRID module, black	W:	680 cm.	W:	22'-4	
156	C.NB	Cross brace, black	h:	200 cm.	h:	6'-7	
178	SS.MB	Shelf/side, black	d:	520 cm.	d:	17'-1	
15	SE1.1.UR123	Seat 1x1, Remix light grey					
23	SE1.1.UR183	Seat 1x1, Remix black					
16	SE1.1.SPEC	Seat 1x1, special colour (blue)					
21	P1.1.XB	Top/base/panel 1x1, plywood, black					
13	P1.2.XB	Top/base/panel 1x2, plywood, black					
3	P1.3.XB	Top/base/panel 1x3, plywood, black					





PLAYFUL TERRAIN

Seating Inspiration November 2021

GRID System ApS

Smedevangen 2 DK-3540 Lynge Denmark

+45 7262 6575 grid@gridsystem.dk

www.gridsystem.dk www.instagram.com/gridsystem.dk www.facebook.com/gridsystem www.pinterest.com/gridsystemdk www.linkedin.com/company/gridsystem www.youtube.com

